



Trident Limited

Q1 FY20 Earnings Presentation

















Safe Harbour

This presentation has been prepared by Trident Limited (the "Company") for general information purposes only, without regard to any specific objectives, suitability, financial situations and needs of any particular person and does not constitute any recommendation or form part of any offer or invitation, directly, in any manner, or inducement to sell or issue, or any solicitation of any offer to purchase or subscribe for, any securities of the Company, nor shall it or any part of it or the fact of its distribution form the basis of, or be relied on in connection with, any contract or commitment therefor. This presentation does not solicit any action based on the material contained herein. Nothing in this presentation is intended by the Company to be construed as legal, accounting or tax advice.

This presentation has been prepared by the Company based upon information available in the public domain. This presentation has not been approved and will not or may not be reviewed or approved by any statutory or regulatory authority in India or by any Stock Exchange in India. This presentation may include statements which may constitute forward-looking statements. The actual results could differ materially from those projected in any such forward-looking statements because of various factors. The Company assumes no responsibility to publicly amend, modify or revise any forward-looking statements, on the basis of any subsequent developments, information or events, or otherwise.

This presentation contains certain forward-looking statements relating to the business, financial performance, strategy and results of the Company and/ or the industry in which it operates. Forward-looking statements are statements concerning future circumstances and results, and any other statements that are not historical facts, sometimes identified by the words including, without limitation "believes", "expects", "predicts", "intends", "projects", "plans", "estimates", "aims", "foresees", "anticipates", "targets", and similar expressions. The forward-looking statements, including those cited from third party sources, contained in this presentation are based on numerous assumptions and are uncertain and subject to risks. A multitude of factors including, but not limited to, changes in demand, competition and technology, can cause actual events, performance or results to differ significantly from any anticipated development. Neither the Company nor its affiliates or advisors or representatives nor any of its or their parent or subsidiary undertakings or any such person's officers or employees guarantees that the assumptions underlying such forward-looking statements are free from errors nor does either accept any responsibility for the future accuracy of the forward-looking statements contained in this presentation or the actual occurrence of the forecasted developments. Forward-looking statements speak only as of the date of this presentation and are not guarantees of future performance. As a result, the Company expressly disclaims any obligation or undertaking to release any update or revisions to any forward-looking statements in this presentation as a result of any change in expectations or any change in events, conditions, assumptions or circumstances on which these forward looking statements are based. Given these under reliance on these forward-looking statements.

The information contained in these materials has not been independently verified. None of the Company, its directors, promoter or affiliates, nor any of its or their respective employees, advisers or representatives or any other person accepts any responsibility or liability whatsoever, whether arising in tort, contract or otherwise, for any errors, omissions or inaccuracies in such information or opinions or for any loss, cost or damage suffered or incurred howsoever arising, directly, from any use of this presentation or its contents or otherwise in connection with this presentation, and makes no representation or warranty, express or implied, for the contents of this presentation including its accuracy, fairness, completeness or verification or for any other statement made or purported to be made by any of them, or on behalf of them, and nothing in this presentation or at this presentation shall be relied upon as a promise or representation in this respect, whether as to the past or the future. Past performance is not a guide for future performance. The information contained in this presentation is current, and if not stated otherwise, made as of the date of this presentation. The Company undertakes no obligation to update or revise any information in this presentation as a result of new information, future events or otherwise. Any person/party intending to provide finance/ invest in the shares/ businesses of the Company shall do so after seeking their own professional advice and after carrying out their own due diligence procedure to ensure that they are making an informed decision.

This presentation is not a prospectus, a statement in lieu of a prospectus, an offering circular, an advertisement or an offer document under the Companies Act, 2013, as amended, the Securities and Exchange Board of India (Issue of Capital and Disclosure Requirements) Regulations, 2009, as amended, or any other applicable law in India.

This presentation is strictly confidential and may not be copied or disseminated, in whole or in part, and in any manner or for any purpose. No person is authorized to give any information or to make any representation not contained in or inconsistent with this presentation and if given or made, such information or representation must not be relied upon as having been authorized by any person. Failure to comply with this restriction may constitute a violation of the applicable securities laws. Neither this document nor any part or copy of it may be distributed, directly or indirectly, in the United States. The distribution of this document in certain jurisdictions may be restricted by law and persons in to whose possession this presentation comes should inform themselves about and observe any such restrictions. By reviewing this presentation, you agree to be bound by the foregoing limitations. You further represent and agree that you are located outside the United States and you are permitted under the laws of your jurisdiction to receive this presentation.

This presentation is not an offer to sell or a solicitation of any offer to buy the securities of the Company in the United States or in any other jurisdiction where such offer or sale would be unlawful. Securities may not be offered, sold, resold, pledged, delivered, distributed or transferred, directly or indirectly, in to or within the United States absent registration under the Securities Act, except pursuant to an exemption from, or in a transaction not subject to, the registration requirements of the Securities Act and in compliance with any applicable securities laws of any state or other jurisdiction of the United States. The Company's securities have not been and will not be registered under the United States Securities Act of 1933, as amended.



Overview

Textiles

Largest Player in terms of Terry Towel Capacity & One of the largest players in Home Textile Space in India

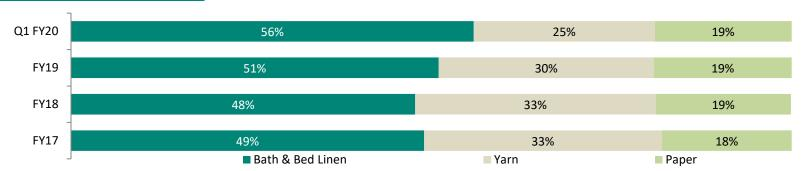


Paper

Highest Operating Margin among Key Listed Players in India



Revenue Split between segments



One of the Leading Business Groups with interest in Textiles and Paper



Snapshot

Key Market Statistics	02-August-2019
BSE Ticker	521064
NSE Ticker	Trident
Bloomberg Code	TRID:IN
Reuters	TRIE.NS
Market Price (Rs)	53.70
Market Cap (INR Crore / USD Mn)	2737/ 393
Number of Outstanding Shares (Crore)	50.96
Face Value	Rs. 10 per share
52-week High / Low (Rs.)	75.60 / 52.15

Shareholding Pattern – 30th June, 2019				
Category	June, 2019	March, 2019		
Promoters	71.06%	70.77%		
Institutions	3.23%	2.96%		
Public	25.71%	28.61%		

Global Presence

Corporate Office : Ludhiana, Punjab

Manufacturing Facilities at: Sanghera & Dhaula, Punjab

Budni, Madhya Pradesh

Marketing Offices (India): Mumbai, Gurgaon

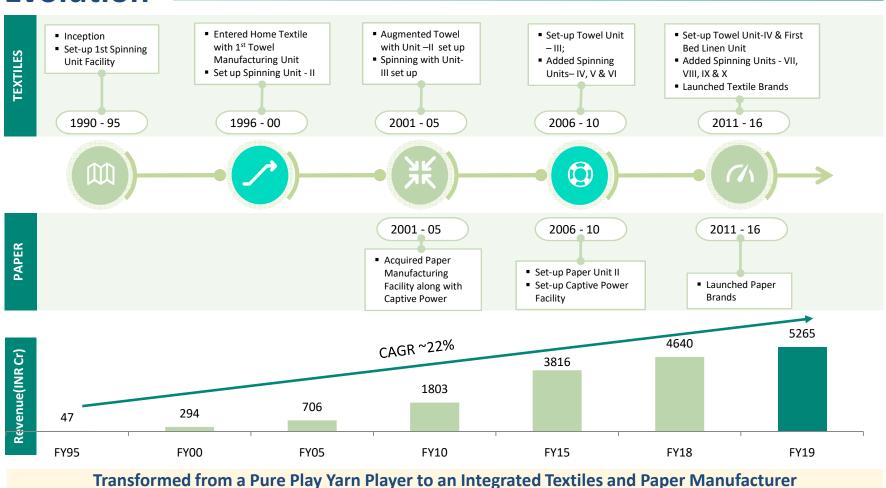
Kolkata, Bengaluru

Marketing Offices (Intl.): New York, United States

Cheshire, United Kingdom



Evolution



Key Highlights - P&L

Q1FY20

TOTAL INCOME (INR CR)

1313 +15%

Q1FY19: 1140

PBT (INR CR)

183 +123%

Q1FY19:82

EBIDTA (INR CR)

304 +50%

Q1FY19:203

PAT (INR CR)

123 +108%

Q1FY19:59

EBIT (INR CR)

219 +100%

Q1FY19:109

EPS (INR)

2.42 +110%

Q1FY19: 1.15

- Revenue for the quarter stood at INR 1313 crores registering a growth of 15% Y-o-Y as compared to INR 1140 Crores in Q1FY19.
- Bath Linen segment registering capacity utilization of 56% in Q1 FY20
- Targeting key retailers in US and focusing on major markets in Europe has helped us in improving the volumes in Home Textiles segment
- EBITDA stood at INR 304 crores marking improvement of 50% Y-o-Y in Q1FY20 compared to INR 203 crores in Q1FY19. EBITDA Margin stood at 23.15% in Q1FY20
- PAT of INR 123 crores with ~9.4% PAT Margin in Q1 FY20.
- EPS stood at INR 2.42 in Q1FY20, marking an improvement of 110% Y-o-Y.

Key Highlights - B/S

as on June 30, 2019

NET DEBT (INR CR)

1924 -420cr 1201 -93cr

FY19: 2344

LT DEBT (INR CR)

FY19: 1294

- Finance costs for Q1 FY20 stood at INR 35.84 crore
- Repayment of Long Term Debt of INR 93 Crore in Q1 FY20; Net Debt reduced by INR 420 Crore
- Cash Profit of INR 208 Crore during Q1FY20

NET DEBT/EQUITY

0.6

FY19: 0.8

NET DEBT/EBIDTA

1.6

FY19: 2.3

REPAYMENT (INR CR)

93

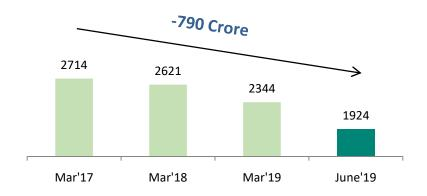
Q1 FY19: 77

CASH PROFIT (INR CR)

208

Q1 FY19: 154

Net Debt (INR Cr.)

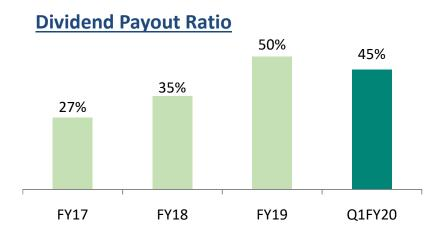


P&L Statement (S)

Particulars	Q1 FY20	Q4 FY19	Shift	Q1 FY19	Shift	FY19	FY18	Shift
Total Income	1,313.1	1,416.5	-7.3%	1140.0	15.2%	5265.3	4640.3	13.5%
EBITDA	303.9	268.1	13.4%	203.1	49.7%	1023.1	914.0	11.9%
EBITDA %	23.1%	18.9%	+420bps	17.8%	+530bps	19.4%	19.7%	-30bps
Depreciation	84.6	88.6	-4.5%	94.4	-10.3%	363.9	404.0	-9.9%
EBIT	219.3	179.4	22.2%	108.7	101.8%	659.2	510.0	29.2%
Finance Cost	35.8	32.4	10.8%	27.1	32.5%	112.3	118.2	-5.0%
Profit Before Tax	183.5	147.1	24.8%	81.6	124.8%	546.9	391.8	39.6%
Profit After Tax	123.2	92.6	33.0%	58.5	110.6%	370.9	265.9	39.5%
EPS (INR)	2.42	1.82	33.0%	1.15	110.4%	7.28	5.22	39.5%
Cash Profit	207.9	181.2	14.7%	152.9	36.0%	734.8	669.9	9.7%

Dividend Payout

Year	Total Div%	Div. Amt. (INR Per Share) Type		%age
Q1 FY20	9%	0.9/-	1 st Interim	9%
	FY19 30% 3.00/-		1 st Interim	6%
FV10		2 nd Interim	6%	
F113		3 rd Interim	12%	
		Final	6%	
	Y18 15% 1.50/-		1 st Interim	6%
FY18		1.50/-	2 nd Interim	6%
			Final	3%
FY17	15%	1.50/-	1 st Interim	6%
			2 nd Interim	6%
			Final	3%



Historical Dividends (%age of Face Value)



^{*}Dividend Distribution Policy is available at www.tridentindia.com



Management Comment

Commenting on the performance, Mr. Rajinder Gupta, Chairman at Trident Group said:

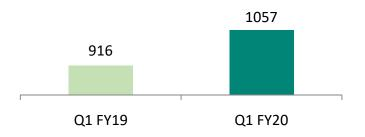
"The year has started on a strong note with healthy operational and financial performance during the quarter. Given our overall thrust on efficiencies, marketing and cost rationalization, we believe we could sustain the momentum in the coming quarters.

We would continue to focus on improving our utilization rates of home textiles, generating free cash and through prudent financial management deliver even better results to our shareholders."

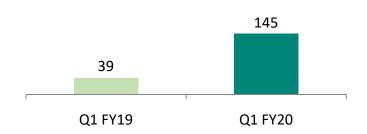


Textile - Financials

Sales (INR Crores)

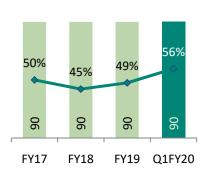


EBIT (INR Crores)

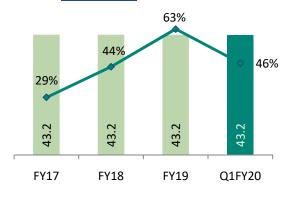


Capacity Utilization

Towel (In 000' tons)



Bed Linen (In mn. meters)

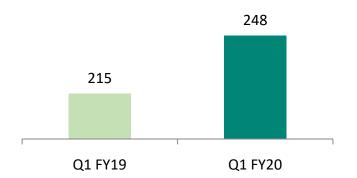


Yarn (In 000' tons)

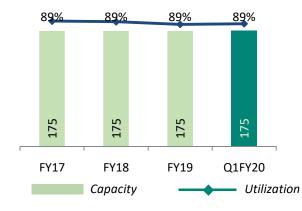


Paper - Financials

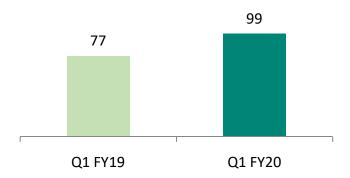
Sales (INR Crores)



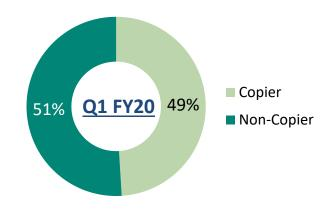
Capacity Utilization (Tonnage Basis)



EBIT (INR Crores)

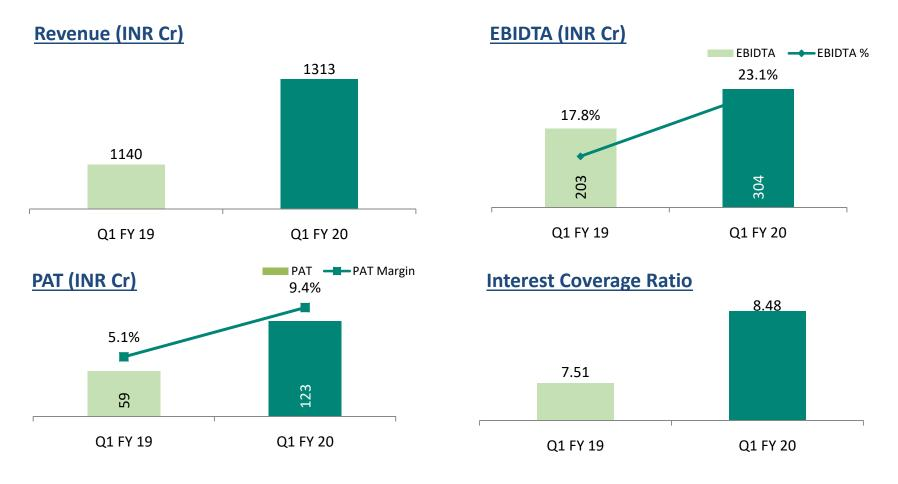


Copier v/s Non-Copier

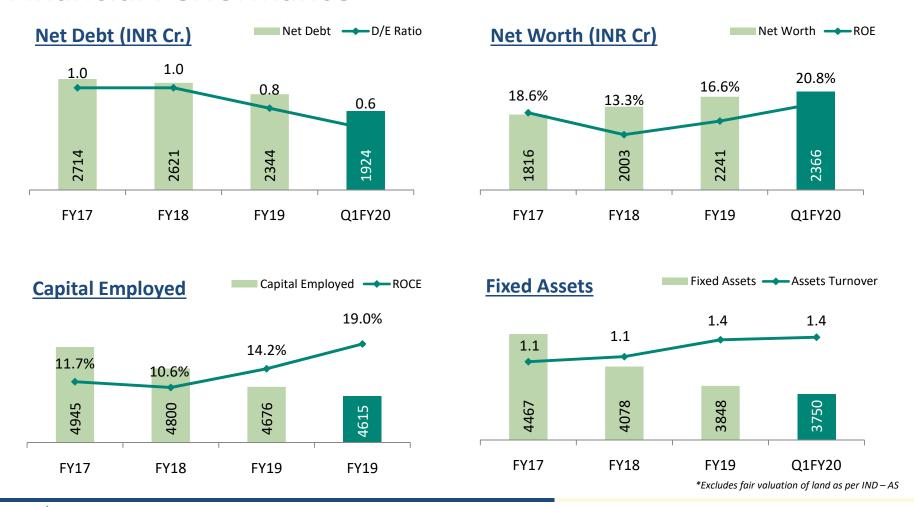




Financial Performance



Financial Performance



Key Ratios

Particulars (INR crore)	Q1 FY20	FY19	FY18
Return on Capital Employed*	19.0%	14.2%	10.6%
Return on Equity*	20.8%	16.6%	13.3%
Interest Coverage	8.5	8.7	7.7
Net Debt to Equity	0.6	0.8	1.0
Net Debt / EBITDA	1.6	2.3	2.9

*Excludes fair valuation of land as per IND – AS

Credit Rating:

- CRISIL AA-/ CARE AA- (LT Bank Facilities)
- CRISIL A1+/ CARE A1+ (ST Bank Facilities)

CP Rating:

CRISIL A1+/ IND A1+



For more information about us, please visit <u>www.tridentindia.com</u>

Pawan Jain/ Abhinav Gupta Investor Relations, Trident Limited

Tel: +91 161 5039 999 Fax: +91 161 5039 900

Email: pawanjain@tridentindia.com; abhinavgupta@tridentindia.com

